Basler ace

AREA SCAN CAMERAS











- Best price/performance ratio
- USB 3.0 easiest way for plug and play
- Gigabit Ethernet interface with PoE
- Camera Link interface with PoCL
- Broad sensor selection: CCD, CMOS, NIR versions



All You Need is ace

The Basler ace camera line covers the entire spectrum including cost sensitivity, ultra-fast speeds and high tech in a very small housing. The camera's price-driven design underpins our quality commitment by applying the technical knowledge we've acquired from former camera designs. High quality and performance levels combined with a low starting list price of only €199 make Basler ace cameras one of the world's best selling cameras with thousands of satisfied customers.

With the ace series, you can choose from the most popular data interfaces in the vision market: the popular Gigabit Ethernet interface with 100-meter cable length, the new USB 3.0 interface with plug and play capability, and the field-proven Camera Link interface with wide bandwidth. All Basler ace cameras come with an option to provide camera power and data via a single cable. They also offer separate input/output ports for triggering or flash control. And like all Basler cameras, the ace family comes with a long list of firmware features.

Analog cameras are very easy to replace because the Basler ace offers the same 29×29 mm footprint and the same bottom mounting options that have been standard on analog cameras for many years. Some existing Camera Link, FireWire, and USB 2.0 cameras with the same 29×29 mm footprint can also be replaced. The Basler ace matches most of these cameras in terms of mechanics, and often beats them on price and ease of use.

Want to do things better? Then get yourself one of these innovative digital cameras that are specifically targeted at industrial, medical, and traffic applications – and profit from a convincing price/performance ratio to boot. This ace of cameras is available with several resolutions and speeds, and with sensors from all leading manufacturers so you can easily find the right ace camera model for your application. Basler ace is all you need.

Your benefits include:

- Support for standard vision interfaces GigE Vision, USB3 Vision, and Camera Link
- Broadest sensor portfolio ever: CMOS and CCD including NIR-enhanced versions, I/O flexibility with minimum delay and jitter time
- One cable solutions: Gigabit Ethernet with PoE, Camera Link with PoCL, USB 3.0
- Field-proven Basler pylon Camera Software Suite with advanced drivers
- Outstanding price/performance ratio





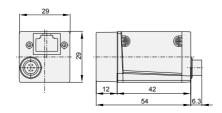


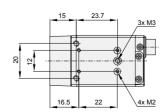
Specifications

Specifications						GIG=
Basier ace	acA640- 90gm/gc	acA640- 120gm/gc	acA645- 100gm/gc	acA750- 30gm/gc	acA780- 75gm/gc	acA1300- 22gm/gc
Camera						
Resolution (H x V pixels)	659 x 494	659 x 494	659 x 494	752 x 580	782 x 582	1296 x 966
Sensor	Sony ICX424	Sony ICX618	Sony ICX414	Sony ICX409	Sony ICX415	Sony ICX445
Sensor Size (optical)	1/3"	1/4"	1/2"	1/3"	1/2"	1/3"
Sensor Technology	Progressive Scan CCD	Progressive Scan CCD	Progressive Scan CCD	Interlaced Scan CCD	Progressive Scan CCD	Progressive Scan CCD
Pixel Size (µm)	7.4×7.4	5.6 × 5.6	9.9 × 9.9	6.5 × 6.25	8.3 × 8.3	3.75 × 3.75
Frame Rate	90	120	100	30	75	22
Mono / Color		Mo	ono / Color (NIR	models: Mono or	nly)	
Video Output Format				ked, YUV 4:2:2 (Y Bayer GB (Aptir		
	acA	.750-30gc: Mond	s 8, YUV 4:2:2 Pa	cked, YUV 4:2:2	(YUYV) Packed (only
Interface	Fast Ethernet (100 Mbit/s) or Gigabit Ethernet (1000 Mbit/s)					
Synchronization	Via external trigger, via the Ethernet connection or free run					
Exposure Control		Via external	trigger or progr	ammable via the	camera API	
Mechanical / Electrical						
Housing Size (L x W x H)			42 mm x 29	mm x 29 mm		
Housing Temperature			Up to	50 °C		
Lens Mount	C, CS	C, CS	C, CS	C, CS	C, CS	CS
Digital I/O	1 opto-isolated input / 1 opto-isolated output					
Power Requirements	Via Power over Ethernet (IEEE 802.3af) or + 12VDC (±10%) via the camera's 6-pin Hirose connector					
Power Consumption (PoE/AUX)	3.1 W/2.7 W	2.3 W/2.0 W	3.6 W/3.3 W	2.6 W/2.4 W	3.6 W/3.3 W	2.5 W/2.2 W
Weight (typical)	90 g					
Conformity	CE, FCC, IP30, RoHS, PoE (IEEE 802.3af), UL					
Software / Driver						
Driver	Basler pylon Camera Software Suite or 3rd party GigE Vision Software					
Operating System	Windows, Linux - 32 bit and 64 bit					
Conformity	GigE Vision, GenlCam					

Specifications are subject to change without prior notice. Latest specifications can be found on our website. Please visit www.baslerweb.com/manuals for the detailed camera User's Manual and www.baslerweb.com/thirdparty for information on third party software.

Dimensions (in mm)





TECHNICAL DETAILS _____

Specifications			١	١		GiG =	
Basler ace	acA1300- 30gm/gc	acA1280- 60gm/gc	acA1300- 60gm/gc	acA1300- 60gmNIR	acA1600- 20gm/gc	acA1600- 60gm/gc	
Camera							
Resolution (H x V pixels)	1296 x 966	1280 x 1024	1280 x 1024	1280 x 1024	1628 x 1236	1600 x 1200	
Sensor	Sony ICX445	EV76C560	EV76C560	EV76C661	Sony ICX274	EV76C570	
Sensor Size (optical)	1/3"	1/1.8"	1/1.8"	1/1.8"	1/1.8"	1/1.8"	
Sensor Technology	Progressive Scan CCD	CMOS, rolling shutter	CMOS, global shutter	CMOS, global shutter	Progressive Scan CCD	CMOS, global shutte	
Pixel Size (µm)	3.75 x 3.75	5.3 × 5.3	5.3 × 5.3	5.3 × 5.3	4.4×4.4	4.5 x 4.5	
Frame Rate	30	60	60	60	20	60	
Mono / Color		Mo	ono / Color (NIR	models: Mono or	nly)		
Video Output Format	Y	Mono 8, Mono 12, Mono 12 Packed, YUV 4:2:2 Packed, YUV 4:2:2 (YUYV) Packed, Bayer BG 8, Bayer BG 12, Bayer BG 12 Packed / in addition: Bayer GB (Aptina), Bayer GR (CMOSIS)					
nterface		Fast Etherne	t (100 Mbit/s) or	Gigabit Ethernet	(1000 Mbit/s)		
Synchronization		Via external trigger, via the Ethernet connection or free run					
Exposure Control		Via externa	l trigger or progr	rammable via the	camera API		
Mechanical / Electrical							
Housing Size (L x W x H)			42 mm x 29	mm x 29 mm			
Housing Temperature			Up to	50 °C			
_ens Mount	C, CS	C, CS	C, CS	C, CS	C, CS	C, CS	
Digital I/O		1 opto	o-isolated input /	1 opto-isolated o	output		
Power Requirements	Via Power over	Ethernet (IEEE 8	302.3af) or + 12VD	C (±10%) via the	camera´s 6-pin I	Hirose connect	
Power Consumption (PoE/AUX)	<2.5/2.2 W	<3.0 W	<3.0 W	<3.0 W	3.4 W/2.9 W	<3.0 W	
Weight (typical)	90 g						
Conformity	CE, FCC, IP30, RoHS, PoE (IEEE 802.3af), UL						
Software / Driver							
Driver	Basler pylon Camera Software Suite or 3rd party GigE Vision Software						
Operating System	Windows, Linux - 32 bit and 64 bit						
Conformity	GigE Vision, GenlCam						

Specifications



NEW					VISION		
Basler ace	acA1920- 25gm/gc	acA2000- 50gm/gc	acA2000- 50gmNIR	acA2040- 25gm/gc	acA2040- 25gmNIR	acA2500- 14gm/gc	
Camera							
Resolution (H x V pixels)	1920 x 1080	2048 x 1088	2048 x 1088	2048 x 2048	2048 × 2048	2592 x 1944	
Sensor	Aptina MT9P	CMOSIS CMV2000	CMOSIS CMV2000 NIR-enhanced	CMOSIS CMV4000	CMOSIS CMV4000 NIR-enhanced	Aptina MT9P	
Sensor Size (optical)	1/3.7"	2/3"	2/3"	1"	1"	1/2.5"	
Sensor Technology	CMOS, rolling shutter,	CMOS, global shutter	CMOS, global shutter	CMOS, global shutter	CMOS, global shutter	CMOS, rolling shutter	
Pixel Size (µm)	2.2 × 2.2	5.5 x 5.5	5.5 x 5.5	5.5 x 5.5	5.5 x 5.5	2.2 × 2.2	
Frame Rate	25	50	50	25	25	14	
Mono / Color		Mo	ono / Color (NIR	models: Mono or	nly)		
Video Output Format		Mono 8, Mono 12, Mono 12 Packed, YUV 4:2:2 Packed, YUV 4:2:2 (YUYV) Packed, Bayer BG 8, Bayer BG 12, Bayer BG 12 Packed / in addition: Bayer GB (Aptina), Bayer GR (CMOSIS)					
Interface		Fast Ethernet	(100 Mbit/s) or	Gigabit Ethernet	(1000 Mbit/s)		
Synchronization		Via external trigger, via the Ethernet connection or free run					
Exposure Control		Via externa	l trigger or progr	ammable via the	camera API		
Mechanical / Electrical							
Housing Size (LxWxH)			42 mm x 29	mm x 29 mm			
Housing Temperature		Up to 50 °C					
Lens Mount	C, CS	С	С	С	С	C, CS	
Digital I/O		1 opto	o-isolated input /	1 opto-isolated c	output		
Power Requirements	Via Power over	Via Power over Ethernet (IEEE 802.3af) or + 12VDC (±10%) via the camera's 6-pin Hirose connector					
Power Consumption (PoE/AUX)	2.5 W/2.2 W	2.8 W/2.5 W	2.8 W/2.5 W	2.9 W/2.6 W	2.9 W/2.6 W	2.5 W/2.2 W	
Weight (typical)	90 g						
Conformity	CE, FCC, IP30, RoHS, PoE (IEEE 802.3af), UL						
Software / Driver							
Driver	Basler pylon Camera Software Suite or 3rd party GigE Vision Software						
Operating System	Windows, Linux - 32 bit and 64 bit						
Conformity	GigE Vision, GenlCam						

Specifications are subject to change without prior notice. Latest specifications can be found on our website. Please visit www.baslerweb.com/manuals for the detailed camera User's Manual and www.baslerweb.com/thirdparty for information on third party software.

Specifications

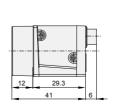


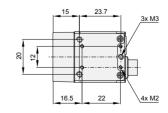
Basler ace	acA640- 90um/uc	acA640- 120um/uc	acA1300- 30um/uc	acA1600- 20um/uc		
Camera						
Resolution (H x V pixels)	659 x 494	659 x 494	1296 x 966	1628 x 1236		
Sensor	Sony ICX424	Sony ICX618	Sony ICX445	Sony ICX274		
Sensor Size (optical)	1/3"	1/4"	1/3"	1/1.8"		
Sensor Technology		Progressive	Scan CCD			
Pixel Size (µm)	7.4×7.4	5.6 x 5.6	3.75 x 3.75	4.4 × 4.4		
Frame Rate	90	120	30	20		
Mono / Color		Mono/	/Color			
Video Output Format	Mono 8, Mono 12, Mono	12 Packed, YUV 4:2:2 Pack BG 12, Bayer E		cked, Bayer BG 8, Bayer		
Interface		USB	3.0			
Synchronization		Via external trig	gger or free-run			
Exposure Control	Via	external trigger or progra	ammable via the camera	API		
Mechanical / Electrical						
Housing Size (LxWxH)	29.3 mm x 29 mm x 29 mm					
Housing Temperature		Up to	50 °C			
Lens Mount	C, CS	C, CS	C, CS	C, CS		
Digital I/O	1 opto-isolated input + 1 opto-isolated output + 2 Fast-GPIO (configurable as In/Out)					
Power Requirements		Via USB 3.0	O interface			
Power Suspend Mode	Yes, less than 0.02 W, configurable					
Power Consumption (typical)	2.7 W	2.4 W	2.5 W	3.5 W		
Weight (typical)	<80 g					
Conformity	CE, FCC, IP30, RoHS, UL (in preparation), USB3 Vision, USB-IF (in preparation)					
Software / Driver						
Driver	Basler pylon Camera Software Suite or 3rd party USB3 Vision Software					
Operating System	Windows 32 bit and 64 bit					
Conformity	USB3 Vision, GenlCam					

Specifications are subject to change without prior notice. Latest specifications can be found on our website. Please visit www.baslerweb.com/manuals for the detailed camera User's Manual and www.baslerweb.com/thirdparty for information on third party software.

Dimensions (in mm)







Specifications	
	NE
	NE NE
	ac A 1920-



Specifications	NEW		NEW VISION			
Basler ace	acA1920- 25um/uc	acA2500- 14um/uc	acA3800- 14um/uc*	acA4600- NEW 10uc*		
Camera						
Resolution (H x V pixels)	1920 x 1080	2592 x 1944	3856 x 2764	4608 x 3288		
Sensor	Aptina MT9P031	Aptina MT9P	Aptina MT9J003	Aptina MT9F002		
Sensor Size (optical)	1/3.7"	1/2.5"	1/2.3"	1/2.3"		
Sensor Technology		CMOS, rolli	ng shutter			
Pixel Size (µm)	2.2 × 2.2	2.2 × 2.2	1.67 x 1.67	1.4 × 1.4		
Frame Rate	25	14	14	10		
Mono / Color		Mono/Color		Color		
Video Output Format	Mono 8, Mono 12, Mono	12 Packed, YUV 4:2:2 Pack BG 12, Bayer f	ked, YUV 4:2:2 (YUYV) Pa BG 12 Packed	cked, Bayer BG 8, Bayer		
Interface		USB	3.0			
Synchronization		Via external trig	gger or free-run			
Exposure Control	Via	external trigger or progra	ammable via the camera	API		
Mechanical / Electrical						
Housing Size (LxWxH)		29.3 mm x 29	mm x 29 mm			
Housing Temperature		Up to	50 °C			
Lens Mount	C, CS	C, CS	C, CS	C, CS		
Digital I/O	1 opto-isolated inp	out + 1 opto-isolated outp	out + 2 Fast-GPIO (config	gurable as In/Out)		
Power Requirements	Via USB 3.0 interface					
Power Suspend Mode	Yes, less than 0.02 W, configurable					
Power Consumption (typical)	2.2 W	2.2 W	2.2 W (preliminary)	2.2 W (preliminary)		
Weight (typical)	<80 g					
Conformity	CE, FCC, IP30, RoHS, UL (in preparation), USB3 Vision, USB-IF (in preparation)					
Software / Driver						
Driver	Basler pylon Camera Software Suite or 3rd party USB3 Vision Software					
Operating System	Windows 32 bit and 64 bit					
Conformity	USB3 Vision, GenlCam					

Specifications are subject to change without prior notice. Latest specifications can be found on our website. Please visit www.baslerweb.com/manuals for the detailed camera User's Manual and www.baslerweb.com/thirdparty for information on third party software.

^{*} Available Q2/2014

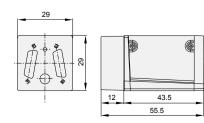
Specifications

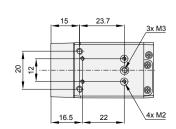


Basier ace	acA2000- 340km/kc	acA2000- 340kmNIR	acA2040- 180km/kc	acA2040- 180kmNIR			
Camera							
Resolution (H x V pixels)	2048 x 1088	2048 x 1088	2048 x 2048	2048 x 2048			
Sensor	CMOSIS CMV2000	CMOSIS CMV2000 NIR-enhanced	CMOSIS CMV4000	CMOSIS CMV4000 NIR-enhanced			
Sensor Size (optical)	2/3"	2/3"	1"	1"			
Sensor Technology		CMOS, glo	bal shutter				
Pixel Size (µm)	5.5 x 5.5	5.5 x 5.5	5.5 x 5.5	5.5 x 5.5			
Frame Rate	340	340	180	180			
Mono / Color		Mono / Color (NIR r	models: Mono only)				
Interface		Camera Link (base	e, medium, or full)				
Synchronization		Via external trig	gger or free run				
Exposure Control		Trigger wid	th or timed				
Mechanical / Electrical							
Housing Size (LxWxH)		43.5 mm x 29	mm x 29 mm				
Housing Temperature		Up to	50 °C				
Lens Mount	С	С	С	С			
Digital I/O	1 opto-isolated input or output (GPIO)						
Power Requirements	12VDC (±10%), Power over Camera Link (PoCL) or via IO connector						
Power Consumption (typical)	3.0 W						
Weight (typical)	96 g						
Conformity	CE, FCC, RoHS, GenlCam, Camera Link, UL (in preparation)						
Software / Driver							
Driver	Basler pylon Camera Software Suite or 3rd party Camera Link Software						
Operating System	Windows, Linux - 32 bit and 64 bit						
Conformity	Camera Link, GenlCam						

Specifications are subject to change without prior notice. Latest specifications can be found on our website. Please visit www.baslerweb.com/manuals for the detailed camera User's Manual and www.baslerweb.com/thirdparty for information on third party software.

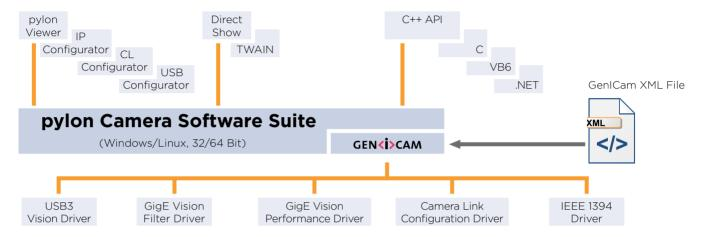
Dimensions (in mm)





Basler pylon Camera Software Suite

The pylon Camera Software Suite operates with all Basler line scan and area scan cameras - no matter what interface they use. It offers stable, reliable and flexible data exchange between Basler cameras and PCs, at a very low CPU load.



The architecture of the pylon Camera Software Suite is based on GenlCam Technology, which offers you easy access to the newest camera models and the latest features. Changes to an existing camera device in your application essentially become a plug-and-play process.

An easy-to-use set of tools lets you configure the camera's interface. Use the **pylon Viewer** to set camera parameters, to capture and display images, and to evaluate the camera.

The pylon **USB3 Vision Driver** fully supports the USB3 Vision standard. It allows Basler USB 3.0 cameras to use the full speed and bandwidth of USB 3.0 for image transmission while reducing resource load and using off-the-shelf hardware components.

The pylon **GigE Vision Performance Driver** quickly separates incoming packets carrying image data from other traffic on the network and makes the data available for use by your vision application while requiring the lowest CPU resources. This driver can only be used with network cards that include specific Intel chipsets. The pylon **GigE Vision Filter Driver** supports all kinds of hardware, common GigE network cards, and GigE ports on your motherboard as well.

The pylon **IEEE 1394b Driver** gives you access to a well-established interface technology, and the pylon

Camera Link Configuration Driver offers comfortable access to all camera parameters of Basler's latest Camera Link families ace, aviator, and racer.

The pylon Camera Software Suite also contains a powerful SDK that supports any type of application development. The pylon package contains the following main modules. Each one can be individually selected/unselected during the installation process, preventing the installation of unneeded modules on your system:

- USB3 Vision Driver
- GigE Vision Filter Driver
- GigE Vision Performance Driver
- IEEE 1394 Driver
- Camera Link Serial Communication Driver
- pylon Viewer
- SDK for all cameras; C, C++, .NET (C#, VB.NET, ...), and VB6 (the 'pylon for Linux' version only supports the GigE interface via a C++ API)

The pylon Camera Software Suite can be downloaded for free at **www.baslerweb.com/pylon**. For more information on the installation process, refer to the pylon Installation Guide. The helpful pylon Release Notes contain all improvements and bug fixes since the first pylon version.

How Does Basler Measure and Define Image Quality?



Basler is leading the effort to standardize image quality and sensitivity measurement for cameras and sensors. We are giving the EMVA 1288 standard our strongest support because it describes a unified method to measure, compute, and present the specification parameters for cameras and image sensors. Our cameras are characterized and measured in 100% compliance with the EMVA 1288 standard. Measurement reports can be downloaded from our website.

How Does Basler Ensure Superior Quality and Reliable High Performance?

Our approach to quality assurance is rigorous: we continually audit all facets of our business to guarantee performance, increase efficiency and reduce costs for our customers. We are compliant with all major quality standards including ISO 9001, CE, RoHS, and more. To ensure consistently high product quality, we employ several quality inspection procedures during manufacturing.

Every Basler camera is subjected to exhaustive optical and mechanical tests before leaving the factory. We have developed a unique combination of optics, hardware, and software tools that can quickly and efficiently calibrate a camera and measure its performance against a set of standard performance criteria. Regardless of what technology or camera model you choose you can be assured of consistent performance.

3-Year Warranty

Basler offers a 3-year warranty for our cameras. We make this unprecedented promise because we have unparalleled confidence in our products. We continually reinvest in research, development and superior manufacturing capabilities so that our customers can fully rely on the products we manufacture.

About Basler

Founded in 1988, Basler is a leading global manufacturer of high quality digital cameras for industrial, medical, traffic and video surveillance applications. The company employs more than 400 people at its headquarters in Ahrensburg, Germany and subsidiaries in the United States and Asia.

Basler's portfolio of products offers customers the vision industry's widest selection of industrial and network cameras. Today it includes some 300 models – and it's still growing. We're committed to developing technology that drives business results for our customers: cameras that are easy to use, easy to integrate, and deliver an exceptional price/performance ratio.



©Basler AG, No. 19, 01/2014

Basler AG Germany, Headquarters

Tel. +49 4102 463 500 Fax +49 4102 463 599 sales.europe@baslerweb.com

www.baslerweb.com

China (Shanghai)

Tel. +86 21 6230 2160 Fax +86 21 6230 0251 sales.china@baslerweb.com

USA

Tel. +1 610 280 0171 Fax +1 610 280 7608 sales.usa@baslerweb.com

China (Shenzhen)

Tel. +86 181 2395 6667 Fax +86 21 6230 0251 sales.china@baslerweb.com

Singapore

Tel. +65 6367 1355 Fax +65 6367 1255 sales.asia@baslerweb.com

sales.korea@baslerweb.com

Taiwan

Tel. +886 3 558 3955 Fax +886 3 558 3956 sales.taiwan@baslerweb.com

